# MOEN<sup>®</sup>\_

#### DESCRIPTION

- Metal construction with a chrome finish
  - G1/2 inlet connections

#### **OPERATION**

- Levle style handle
- Anti-clockwise-on / Clockwise-off
- Single Cold

#### FLOW

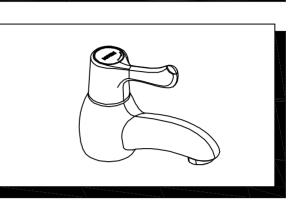
• Flowrate is 0.20L/s minimum under 0.3Mpa

#### CARTRIDGE

- Ceramic 25mm cartridge design
  Nonmetallic / nonferrous and ceramic material

### STANDARD

- Designed to meet GB standard and Customer require WARRANTY
- 5 years limited warranty against leaks and drips

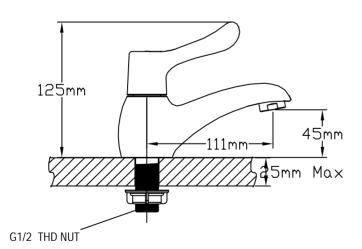


## SINGLE COLD TAP

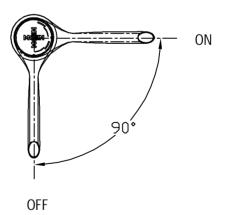
## Single Mount Single-Handle Lav Faucet

## Models:4010V

## NOTE: THIS FAUCET IS DESIGNED TO BE INSTALLED THRU 35mm MIN. DIA. HOLE



**CRITICAL DIMENSION** (DO NOT SCALE)



## Specifications